



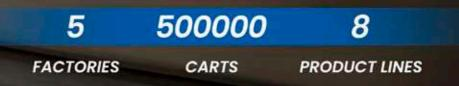
ULTIMATE ADVENTURE WITH D-MAX SERIES

STRENGTH MEETS STYLE

Evolution Electric Vehicles is dedicated to innovation in low-speed vehicles, specializing in premium golf carts, as well as personal, commercial, and utility vehicles. With a commitment to excellence, Evolution leads the way in creating vehicles that seamlessly blend functionality with style.

Experience the thrill of a dynamic ride powered by an advanced electric powertrain, delivering exceptional performance across varied terrains. The all-new D-Max Series elevates golf carts to new heights, equipped with a robust on-demand 4WD system and dual independent electric motors for unmatched versatility.

Featuring an exclusive storage system, steering wheel controls, on-board refrigerator, wireless cell phone charger, immersive sound system, touchscreen with CarPlay compatibility, and automotive-class luxury seats, the D-Max is designed to exude strength and confidence. More than just a vehicle, D-Max is your partner in exploration.





REAR VIEW MIRRORS WITH TURNING SIGNALS



FOLDABLE WINDSHIELD WITH SLIDABLE AIR VENTS



10.1 INCH TOUCHSCREEN WITH CARPLAY COMPATIBILITY



MULTIFUNCTION DASH WITH **BUILT-IN REFRIGERATOR &** WIRELESS CELL PHONE CHARGER



STEERING WHEEL CONTROLS



ADJUSTABLE STEERING COLUMN



MARINE LUXURY SEAT



UNIVERSAL CROSS-BODY SEATBELTS

CUPHOLDERS, USB PORTS, AND STORAGE POCKETS FOR ALL PASSENGERS

LITHIUM BATTERY WITH SMART MANAGEMENT SYSTEM

25A ON-BOARD FAST CHARGER

GOLF BAG HOLDER WITH DUAL-HOLDER OPTION 12

CONCEALED FOLDABLE STORAGE BASKET & COLLAPSIBLE UTILITY BOX

ROOF-MOUNTED SPEAKERS AND DUAL SOUNDBARS



SLIDING REAR TRAY WITH A PORTABLE 74-QT COOLER

RUNNING BOARD WITH LED ILLUMINATION 16

BRUSHGUARD FOR LIFTED MODELS 17



FRONT AND REAR FENDER FLARES

LED HEADLIGHTS AND TAILLIGHTS



BACKUP CAMERA

21 AUTOMOTIVE E-COAT CHASSIS

WHAT MAKES D-MAX UNIQUE





MULTI-FUNCTIONAL DASHBOARD

BUILT-IN DASH REFRIGERATOR



10.1" TOUCHSCREEN WITH CARPLAY COMPATIBILITY



Apple CarPlay



Android Auto

Elevate your driving experience with the Evolution D-Max's on-demand 4-wheel drive system. Featuring dual independent electric motors and controllers, this system seamlessly switches between 2-wheel and 4-wheel drive, offering multiple modes to suit your preferences. Enjoy smooth, refined handling and enhanced stability on any course.





Dual AC Motor





Four-Wheel Hydraulic Piston Disc Brake

Drive Mode Select

ON-DEMAND 44WD



D-Max's Electric Power Steering (EPS) gives you comfort, control and feel-of-the-road, which is a technology that will define the future. It eliminates the need for a power steering pump, hoses, hydraulic fluids, and a drive belt and pulley on the engine. As a result, electric power steering is energy efficient and environmentally compatible - while offering extras like simplified tuning, packaging flexibility and engine-off steering assist.

PRECISION AUDIO MAX ENJOYMENT

The Evolution D-Max is more than just a golf car; it's a finely-tuned masterpiece of engineering. Designed with precision and crafted for those who demand the best, the D-Max exemplifies power, elegance, and driving pleasure. Evolution's expert developers dedicate years to perfecting the unique D-Max driving experience, where every detail matters. And when it comes to sound, the D-Max delivers pure audio enjoyment through expertly designed audio systems tailored for high-quality sound performance.

IMMERSION IN PURE SOUND WITH THE EVOLUTION 24-SPEAKER SOUND SYSTEM

The Evolution 24-Speaker Sound System is engineered to deliver an unparalleled audio experience, with strategically placed speakers designed for optimal clarity and depth. The system features a combination of roof-mounted speakers and seat bucket woofers, each fine-tuned to deliver a perfect balance of bass, midrange, and treble tones.



The roof-mounted system includes four robust midrange speakers that deliver clear vocals and instrumentals.

0



02

Enhance your audio experience with the illuminated speakers, crafted to provide exceptional sound quality and dynamic ambient lighting for a visually





UTHIUM

03

Additionally, eight smaller mid-high range speakers, also roof-mounted, provide dynamic support across higher frequencies, ensuring a balanced surround effect that immerses you in rich, multidimensional sound.



MULTICOLOR LED LIGHTED SPEAKERS

EXCLUSIVE TO 6-SEATER MODEL









Premium Surround Sound Deep Bass Subwoofer

Multicolor LED Lighting

Powerful Performance



Full-range horn-loaded tower speakers create an unmatched audio experience

FLEXIBLE CONFIGURATIONS FOR **REAR COMPARTMENT**



FOLDABLE STORAGE BASKET

The perfect solution for on-the-go adventure, the basket maximizes integrated collapsible utility box ensures your items stay secure and



COLLAPSIBLE

UTILITY BO

INNOVATIVE STORAGE SOLUTIONS

The foldable basket includes a versatile storage caddy to hold all your essentials, while the portable cooler with a convenient handle keeps your drinks perfectly chilled. A sliding tray extends your storage space and works seamlessly with dual golf bag holders, accommodating up to four golf bags so you're always ready to hit the course.

DETACHABLE DUAL BAG HOLDER

Securely fasten two extra golf bags with ease. Ideal for golfers who bring multiple sets or share the course with friends.



Standard golf bag holder

Dual golf bag holder

ELEGANCE IN EVERY DETAIL

1.THREE-POINT RESTRAINT

Standard 3-point safety belts for all seats keep you securely buckled while driving.

2.ADJUSTABLE ARMRESTS

Designed for convenience, the rotating armrests allow easy entry and exit, enhancing driving and riding comfort.

SEAT BACK COVER ASSEMBLY

Integrated with handrail, cupholder, concealed hook, storage pocket, USB charging ports for enhanced functionality and convenience.

Experience unparalleled sporty comfort in luxurious rides with the D-Max seats, meticulously crafted from premium fine leather and detailed with exquisite stitching. Each seat is designed to offer a strong sense of wrapping, complemented by soft yet resilient thigh support, and equipped with a three-point seatbelt, ensuring both elegance and security for every ride.





LTHUMBER BATTERY

48V 160Ah

ULTRA SAFE 25a ON-BOARD CHARGER

MODEL: L48160

Experience unparalleled efficiency with D-Max's cutting-edge lithium battery, powered by Evolution's most advanced technology. Each model boasts a lightweight design that enhances handling and performance, coupled with rapid charging capabilities for minimal downtime. Enjoy the extended lifespan and smart battery management system that ensures peak performance. Maintenance-free and cost-effective, this battery features an integrated digital state-of-charging (SOC) gauge, keeping you informed and in control.



POWER YOUR GAME WITH D-MAX'S RELIABLE AND ECONOMICAL BATTERY SOLUTION!

HIGHLIGHTS



ILLUMINATED LOGO Lighted emblems, the way to stand out in the crowd.



PANORAMIC REAR VIEW MIRROR Experience expansive visibility with a 180-degree view, enhancing safety and awareness while driving.



SIDE GRAB HANDLES

Enhance accessibility and stability with grab handles on both driver and passenger sides for easy entry and exit.



SLIDI Optimiz designe



ADVANCED DASH PANEL

Featuring a push start button, gear selection knob, high and low speed switch, and an emergency flashing button for ultimate convenience and safety at your fingertips.



SIDE MIRRORS WITH TURNING SIGNALS Enhance driving safety with mirrors that offer a clear rear view and integrated turn signals for easier lane changes, parking, and turns.



ACC Ergono control

HIGHLIGHTS

SLIDING WINDSHIELD VENTS

Optimize airflow and comfort with adjustable sliding vents on your golf car's windshield, designed to provide customizable ventilation while you drive.

TOWING HITCH RECEIVER

Designed for easy attachment of trailers and other accessories, enhancing the vehicle's utility and versatility.

ACCELERATOR & BRAKE PEDAL

Ergonomically designed to ensure precise control and responsive handling.



BRUSH GUARD FOR LIFTED MODELS

Designed to shield the front end from brush, debris, and minor impacts while enhancing the vehicle's tough, adventurous look.



Allowing for a secure grip while on the move.

16" RADIAL TIRE





the second

16X8.5 ALUMINUM WHEEL 225/45R16 RADIAL TIRE

16" OUIET ALL-TERRAIN TIRE





0

16X8.5 ALUMINUM WHEEL 24X10R16 QUIET ALL-TERRAIN TIRE

PPG PAINTS & SEAT COLORS












*PLEASE NOTE THAT, DUE TO VARIATIONS AMONGST PRINTINGS, ACTUAL COLORS MAY VARY SLIGHTLY FROM WHAT APPEARS ON THIS PAGE. CHECK WITH DEALER FOR ACTUALLY BRIGHTNESS/SATURATION OF A COLOR (CHECK THE PHYSICAL COLOR TEMPLATES POSSESSED BY DEALRESHIPS BEFORE YOU PLACE ORDERS). WE RESERVE THE RIGHTS TO MAKE CORRECTIONS AS WELL AS PRODUCT ALTERATIONS AND IMPROVEMENTS AT ANY TIME WITHOUT NOTICE.





DIMENSIONS

D-Max GT4





Rated Passengers (person)	4
System Voltage (V)	48
Motor Power (kw)	6.3KW
Charging Time (H)	≤6h
Dimension (inch)	119×56(rearview mirror)×82
Wheelbase (inch)	81
Wheel Tread (front/rear inch)	39/39.2
Max Speed (mph)	12/25
Braking Distance (feet)	≤9.84
Minimum Turning Radius (feet)	15.09
Max Incline (full load)	25%
Curb Weight (Ibs)	1256.6
Maximum Gross Weight (Ibs)	2028
Minimum Ground Clearance (inch)	7.4
Suspension System	Front: double wishbone independent suspension Rear: leaf spring suspension







DIMENSIONS

D-Max XT4 On-Demand 4-Wheel Drive

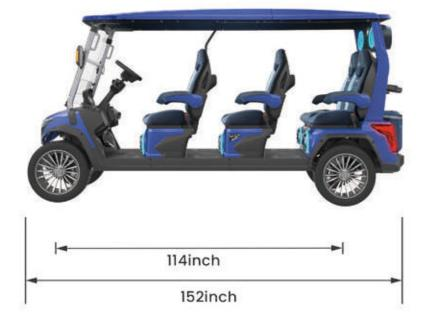


Rated Passengers (person)	4
System Voltage (V)	48
Motor Power (kw)	Front: 4kw, Rear: 6.3kw
Charging Time (H)	≤6h
Dimension (inch)	122.6×56(rearview mirror)×83.8
Wheelbase (inch)	81
Wheel Tread (front/rear inch)	42.1/42
Max Speed (mph)	12/25
Braking Distance (feet)	≤9.84
Minimum Turning Radius (feet)	15.26
Max Incline (full load)	25%
Curb Weight (Ibs)	1499
Maximum Gross Weight (Ibs)	2270
Minimum Ground Clearance (inch)	7.4
Suspension System	Front: double wishbone independent suspension Rear: leaf spring suspension

DIMENSIONS

D-Max GT6





Rated Passengers (person)	6
System Voltage (V)	48
Motor Power (kw)	6.3KW
Charging Time (H)	≤6h
Dimension (inch)	152×56(rearview mirror)×82.6
Wheelbase (inch)	114
Wheel Tread (front/rear inch)	39/39.2
Max Speed (mph)	12/25
Braking Distance (feet)	≤9.84
Minimum Turning Radius (feet)	19.03
Max Incline (full load)	25%
Curb Weight (Ibs)	1433
Maximum Gross Weight (Ibs)	2535.3
Minimum Ground Clearance (inch)	7.4
Suspension System	Front: double wishbone independent suspension Rear: leaf spring suspension







DIMENSIONS

D-Max XT6 On-Demand 4-Wheel Drive



Rated Passengers (person)	6
System Voltage (V)	48
Motor Power (kw)	Front: 4kw, Rear: 6.3kw
Charging Time (H)	≤6h
Dimension (inch)	156×56(rearview mirror)×84.8
Wheelbase (inch)	114
Wheel Tread (front/rear inch)	42.1/42
Max Speed (mph)	12/25
Braking Distance (feet)	≤9.84
Minimum Turning Radius (feet)	20.18
Max Incline (full load)	25%
Curb Weight (Ibs)	1719.6
Maximum Gross Weight (Ibs)	2822
Minimum Ground Clearance (inch)	7.4
Suspension System	Front: double wishbone independent suspension Rear: leaf spring suspension

.